Name	
Number	
Cohort	
Field	



PRACTICE ASSESSMENT DOCUMENT

NURSING

PART 2

BSc (Hons)

Future Nurse: Standards of Proficiency for Registered Nurses, (NMC 2018)

This Practice Assessment Document has been developed by the Pan London Practice Learning Group in collaboration with practice partners, mentors, academic staff, students and service users across London, the Midlands, Yorkshire and the East of England regions.

The development of this document was funded by Health Education England (London).

Pan-Midlands, Yorkshire & East Practice Learning Group

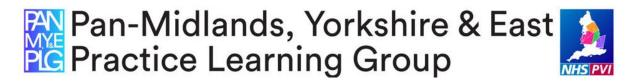
Please keep your Practice Assessment Document with you at all times in practice in order to review your progress with your Practice Supervisor, Practice Assessor and/or Academic Assessor

Pan Midlands, Yorkshire and East Practice Learning Group

This Practice Assessment Document has been developed by the Pan London Practice Learning Group in collaboration with practice partners, mentors, academic staff, students and service users across London, the Midlands, Yorkshire and the East of England regions and will be used by students attending the following Universities:

Membership of the Pan Midlands Yorkshire and East Practice Learning Group (MYEPLG)

Anglia Ruskin University Birmingham City University **Coventry University De Montfort University Keele University** Leeds Beckett University Nottingham Trent University Staffordshire University Sheffield Hallam University University College Birmingham University of Bedfordshire University of Birmingham University of Bradford University of Derby University of East Anglia University of Essex University of Huddersfield University of Hull University of Leeds University of Leicester University of Lincoln University of Northampton University of Nottingham University of Sheffield University of Suffolk University of Wolverhampton University of Worcester University of York



Contents

	Page
Welcome to the Practice Assessment Document (PAD)	3
Guidance for Using the PAD	5
University Specific Guidelines	7
Criteria for Assessment in Practice	9
List of Practice Supervisors	10
List of Practice Assessors and Academic Assessors	11
Placement 1	12
Placement 2	38
Placement 3	64
Assessment of Proficiencies	90
Part 2 - Episode of Care 1	99
Part 2 - Episode of Care 2	102
Part 2 - Medicines Management	105
Action Plan	108
Record of Practice Hours	110

Standards regarding the use of the term 'Parts'

There are three Practice Assessment Documents in total, which incorporate the range of Future Nurse Standards in Proficiency (NMC 2018). 'Parts' in this context is used to represent the range of outcomes to be achieved by students at different levels. These parts may differ from the parts of the education programme that will be defined locally by each University provider.

Welcome to the Practice Assessment Document (PAD)

Student responsibilities

This Practice Assessment Document is designed to support and guide you towards successfully achieving the criteria set out in the *Future Nurse: Standards of Proficiency for Registered Nurses and Standards for Education and Training* (NMC 2018).

The PAD makes up a significant part of your overall programme assessment. It will need to be processed through formal university systems. Continuous assessment is an integral aspect of assessment in practice and you are expected to show evidence of consistent achievement. You should engage positively in all learning opportunities, take responsibility for your own learning and know how to access support. You will work with and receive written feedback from a range of staff including practice supervisors and practice assessors and you are required to reflect on your learning.

You are responsible for raising concerns with a nominated person in the practice setting in a timely manner. You should also alert staff to any reasonable adjustments that may be required to support your learning.

You should ensure you are familiar with your university assessment and submission processes for this document and contact the academic representative from your University, or refer to your university's intranet if you require support or advice on specific university procedures.

The Ongoing Achievement Record (OAR) is a separate document that summarises your achievements in each placement and with the main PAD provides a comprehensive record of your professional development and performance in practice.

You are responsible for the safekeeping and maintenance of the PAD. It should be available to your practice supervisor, practice assessor and academic assessor at all times when you are in placement together with the OAR. Alterations should be made in this document by crossing through with one line, with a signature and date.

You will have access to confidential information when in practice placements. The PAD should not contain any patient/service user/carer identifiable information. Contents must not be disclosed to any unauthorised person or removed, photocopied or used outside the placement or university.

People must be offered the opportunity to give and if required withdraw their informed consent to student participation in their care and staff in practice will provide guidance as required. Before approaching any patient/service user/carer for feedback you must discuss with your practice supervisor/practice assessor who will facilitate consent.

Practice supervisor responsibilities (Registered nurse/midwife or other registered health/social care professional)

In many practice areas the students will be supported by a number of practice supervisors. Some areas may adopt a team based approach due to the nature of the experience.

As a practice supervisor you have an important role in supporting and guiding the student through their learning experience to ensure safe and effective learning. This includes facilitating learning opportunities including any reasonable adjustments the student may need to get maximum benefit from the placement. It is your responsibility to contribute to the student's assessment through the recording of regular feedback on their progress towards, and achievement of their proficiencies. Specific feedback must be provided to the practice assessor on the student's progress.

Supervision in other placement areas (i.e. those areas where there are no health/social care registrants)

A range of staff can support student learning and have a vital role in student learning and development though may not be contributing formally to assessment of proficiencies.

However, these staff members are encouraged to support learning and can provide valuable student feedback within the PAD on the *Record of communication/additional feedback pages*.

Practice assessor responsibilities (Registered nurse)

As a practice assessor you have a key role in assessing and confirming the student's proficiency providing assurance of student achievements and competence. This includes facilitating learning opportunities including any reasonable adjustments the student may need to get maximum benefit from the placement. You will observe the student, conduct and record student assessments informed by student reflections, feedback from practice supervisors and other relevant people to confirm achievement. You will liaise with the academic assessor scheduling communication at relevant points.

Practice assessors must have appropriate equivalent experience in the student's field of practice.

There are numerous elements requiring assessment in practice. One or more practice supervisors can contribute to the assessment of some of the proficiencies in discussion with you, but they must be working in their scope of practice.

When assessing the student, you should take into account sources of evidence that encompass knowledge, skills, attitudes and the views of those receiving care. Comments should acknowledge those exceptional students who are exceeding expectations for their stage in practice or who have particularly commendable attitudes, behaviours, knowledge or skills.

If the student is not meeting the required standards this should be highlighted as a development need. If there is a cause for concern or a fitness for practice issue that requires prompt action, an action plan should be instigated to address specific needs or concerns within a specified timeframe. In the event of this, seek guidance from the academic assessor and/or senior practice representative.

Academic assessor responsibilities

Academic assessors and registered nurses and are nominated for each part of the educational programme. The same academic assessor cannot contribute to the student assessment in consecutive parts. The academic assessor will work in partnership with the practice assessor to evaluate and recommend the student for progression for each part of the educational programme. The academic assessor will enable scheduled communication and collaboration with the practice assessor and this communication can take a variety of forms.

All communications/additional feedback (not already recorded in the scheduled interviews) from the practice supervisors, practice assessor and academic assessor and other staff members needs to be recorded on the relevant pages in the PAD.

Guidance for Using the PAD to Facilitate Learning and Assessment in Practice

Assessment criteria in the PAD are based on the NMC Future Nurse: Standards of Proficiency for Registered Nurses and Standards for Education and Training (NMC 2018). The outcome statements have been designed by the NMC to apply across all four fields of nursing practice and all care settings (NMC 2018). Students must be able to demonstrate a greater depth of knowledge and the additional more advanced skills required to meet the specific care needs of people in their chosen fields of nursing practice (NMC, 2018, p6). This Practice Assessment Document can be used in any field of practice.

Components of Assessment and Feedback (see individual university guidance/ regulations)

Professional Values:

Professional Values reflect a number of proficiency statements and are captured under the 4 sections of The Code (NMC 2018). All must be achieved by the end of each placement.

Proficiencies:

These reflect aspects of the seven platforms, communication and relationship management skills and nursing procedures (NMC 2018). These can be assessed in a range of placements, but must be achieved at least once by the end of the Part.

Episode of Care:

This holistic assessment(s) facilitates and demonstrates the student's progress and must be achieved by the end of the Part.

Medicines Management:

There is one assessment included in each part and each must be achieved by the end of the Part.

Patient/Service User/Carer Feedback Form:

Feedback will be sought in relation to how the student cared for the person receiving care. This is not formally assessed, but will contribute to overall student feedback.

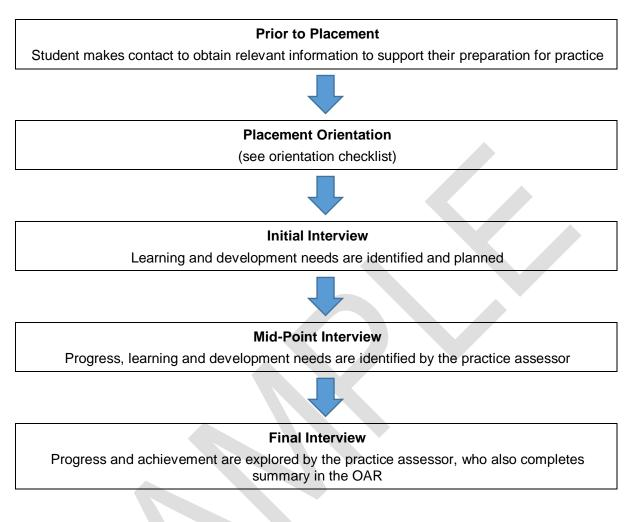
Recording Additional Experiences and Feedback:

There are additional pages for the student to record reflections on their own learning and pages to record communication and additional feedback from all those supporting learning and assessment.

Ongoing Achievement Record (OAR):

The OAR summarises overall achievements and provides a comprehensive record of student development and overall performance.

Process of Practice Assessment



Further information/guidance is included in the University specific pages (overleaf) and in the Practice Assessment Document Guide



PRACTICE LEARNING PROCESS

THREE COUNTIES SCHOOL OF NURSING AND MIDWIFERY

Prior to placement

- Placement allocation uploaded to SOLE please locate contact details in the SOLE placement directory. You will normally have 2 placements per year (Part)
- Contact placement a minimum of 2 weeks prior to the start date

Placement One	Placement Two
Induction within 2 days	Induction within 2 days
Initial interview held during first week of placement with PS and/or PA	• Initial interview held during first week of placement with PS
 identify learning opportunities and learning needs/reasonable 	and/or PA – identify learning opportunities and learning needs/
adjustments	reasonable adjustments
 PS/PA/AA details to be provided in the document 	 PS/PA/AA details to be provided in the document
 Student to sign declaration form 	Date of mid-point interview agreed
 Date of mid-point interview agreed 	PS provides ongoing support and feedback. Raises concerns if
 PS provides ongoing support and feedback. Raises concerns if 	necessary
necessary	
Mid-point interview	Mid-point interview
• Completed between student and PA (PS can sign mid-point	• Completed between student and PA (PS can sign mid-point
professional values)	professional values)
 PA gathers feedback from PS and others 	 PA gathers feedback from PS and others
 Overall progression and achievement to date – knowledge, skills and 	Overall progression and achievement to date – knowledge, skills
attitude/values	and attitude/values
If concerns exist and/or an action plan is required, AA and PF notified	• If concerns exist and/or an action plan is required, AA and PF
– by email, phone call, e-pad	notified – by email, phone call, e-pad
Date for final interview agreed	Date for final interview agreed
 Zoned academic (ZA) will visit all students during year one and 	• Zoned academic (ZA) will visit all students during year one and
during year 2 and 3 will visit if support requested. They may	during year 2 and 3 will visit if support requested. They may
complete additional visits at the request of the AA.	complete additional visits at the request of the AA.
Final Interview (formative)	Final Interview (summative)
PA gains feedback from PS	PA gathers feedback from PS
 Prior to interview PA and AA will discuss student progress – by email, 	• Prior to interview PA and AA will discuss student progress – by
phone call, e-pad. AA may attend final interview if PA requests (ZA	email, phone call, e-pad. AA may attend final interview if PA
may represent AA if required)	requests (ZA may represent AA if required)
Completed between student and PA	Completed between student and PA
Placement hours recorded	Placement hours recorded
 All sections in PAD and OAR completed and signed 	All sections in PAD and OAR completed and signed
 Confirmation that student is making satisfactory progress, if not a 	Confirmation that the student has achieved all requirements for
supportive action plan will be put in place to support progression to	the Part (Year)
placement 2	

End of Placement Two

Submission of PAD and OAR is completed electronically by date identified in practice learning module outline

Module lead records pass/fail and arranges moderation of the PADs with the module team and practice partners and arranges for external examiner to moderate PADs. Moderation reports completed

Pass	Fail
• AA completes OAR confirming progression and achievement	AA completes OAR
following disucussion with PA - by email, phone call, e-pad	• Referred to Practice Panel – reviews practice fail to confirm
	process followed, review claims for mitigation and decide
 Where students have passed placement, but are still required to 	reassessment – attended by AA and PA (or representative).
complete placement hours – arrangments to achieve these hours	Reassessment placement arrangements made and confirmed in
will be made by the practice panel	writing to the student
	 Where fail due to persistent non-achievement of professional
	values, student may be referred to fitness to practice processes

Examinarion board

Ratifies proggression for students who have sucessfully passed the Part (Year) of the programme Ratifies fails – students allowed one reassessment attempt of 4 weeks (min) – fail at reassessment unless mitigation exists will result in the

student being withdrawn from their studies

STUDENT PLACEMENT CONDUCT AND HEALTH AND SAFETY AGREEMENT

To be completed by the Student prior to the commencement of Placement

STUDENT'S NAME	
STUDENT NUMBER	
PROGRAMME/COURSE	

This agreement outlines the expectations of the University and the responsibilities of the Student in respect of the provision of placement learning, work shadowing or visits that are required as part of your University of Worcester course/programme of study.

The Student, as a representative of the University (and its collaborative partners), will behave in a professional and responsible manner and in accordance with University Regulations. The Student will attend any pre-placement briefing, induction and/or health and safety training offered by the Placement/WBL Learning Provider or the University (or its collaborative partners).

If the Student has to be withdrawn from the Placement for disciplinary reasons, action may be taken in accordance with the University's Academic Regulations and Procedures: <u>Student Code of Conduct</u> and the associated disciplinary procedures.

Where placements form part of academic qualifications leading to a professional qualification, admission to a professional body and/or statutory registration, the University must be satisfied that the student will be a safe and suitable entrant to the given profession. The 'Principles relating to Student Behaviour' in the <u>University's Fitness to</u> <u>Practise Procedures</u> are relevant here and these procedures will apply in investigating cases where there are grounds for concern regarding a student's fitness to practise.

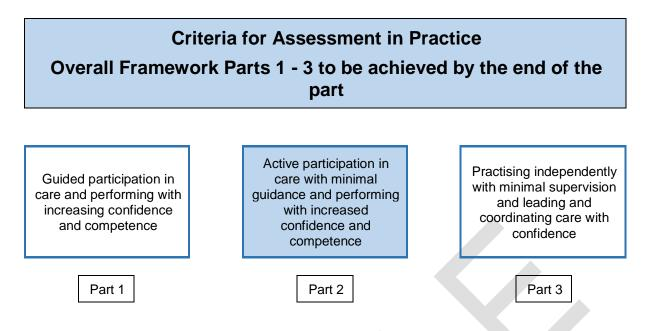
The Student on Placement agrees:

- To not act in any way that brings the University of Worcester (and its collaborative partners) into disrepute and to actively work to promote a good reputation for the University (and its collaborative partners) and their fellow students
- To inform the University (and its collaborative partner) of any personal factors or changes to personal factors (e.g. health, disability, linguistic or cultural) that may affect the level of risk or may require reasonable adjustments to be made whilst on placement, work shadowing or visits.
- To attend/complete any health, safety or other briefing provided as part of their placement, visit or work shadowing opportunity and familiarise themselves with all information provided
- To abide by all rules regarding health and safety requirements, and other practices and procedures of the host organisation
- To carry out the work specified by the Placement Learning Provider under the supervision of the specified Supervisor/Mentor(s)/Contact(s), agreed to be appropriate to the learning experience
- To evaluate their learning experience providing feedback to the University (and its collaborative partner) as required
- When on placement, to report to the University (or collaborative partner) Placement/WBL Coordinator if any incidents or issues occur or if they have any concerns about health and safety at their host organisation, that may jeopardise their welfare and/or the success of the learning experience.
- To allow personal data which is reasonably believed to be relevant to the host organisation to be shared by the University (and/or collaborative partner) and the Placement Learning Provider, if appropriate
- To confirm that any vehicle insurance covers travel to/from work and business use if requested to travel during the placement (if driving to the placement by private vehicle).
- To consult with the University (or collaborative partner) prior to seeking any changes in the terms and duration of the placement.
- To share next of kin information with the placement host if required

Use this space to state any information that the Placement/WBL Coordinator should be aware of in relation to your personal circumstances while on placement:

I have read and agree to the above.

Student name (print in CAPITALS):



The decision on the level of supervision provided for students should be based on the needs of the individual student. The level of supervision can decrease with the student's increasing proficiency and confidence (NMC, 2018, p5).

Part 2: Active participation in care with minimal guidance and performing with minimal guidance and with increased confidence and competence

Achieved	Knowledge	Skills	Attitude and Values
Yes	Has a sound knowledge base to support safe and effective practice and provide the rationale to support decision making.	Utilises a range of skills to deliver safe, person centred and evidence based care with increased confidence and in a range of contexts.	Demonstrates an understanding of professional roles and responsibilities within the multidisciplinary team. Maximises opportunities to extend own knowledge.
Νο	Has a superficial knowledge base and is unable to provide a rationale for care, demonstrating unsafe practice.	With supervision is not able to demonstrate safe practice and is unable to perform the activity and/or follow instructions despite repeated guidance.	Demonstrates lack of self- awareness and understanding of professional role and responsibilities. Is not asking appropriate questions nor engaged with their own learning.

'Achieved' must be obtained in all three criteria by the student.

List of Practice Supervisors A sample signature must be obtained for all entries within this document

Name (please print)	Job Title	Signature	Initials	Placement
				¥

List of Practice Assessors

A sample signature must be obtained for all entries within this document

Job Title	Signature	Initials	Placement
			~
	Job Title	Job Title Signature Image: Signature Image: Signature Image: Signature </td <td>Job TitleSignatureInitialsImage: SignatureImage: Sign</td>	Job TitleSignatureInitialsImage: SignatureImage: Sign

List of Academic Assessors

A sample signature must be obtained for all entries within this document

Name (please print)	Job Title	Signature	Initials	Placement

Placement 1

Placement Provider: (e.g. Trust/Organisation)		
Name of Placement Area:		
Type of Experience: (e.g. Community/Ward Based)		
Placement Telephone Number:		
Placement Contact Email :		
Start Date :	End Date :	No. of Hours :
Nominated Person to Support S	Student and Address Concer	rns
Name :	Designation :	
Name : Contact Email Address:	Designation :	
	Designation :	
Contact Email Address:	Designation : Designation :	
Contact Email Address: Practice Assessor Details:		
Contact Email Address: Practice Assessor Details: Name :		
Contact Email Address: Practice Assessor Details: Name :	Designation :	
Contact Email Address: Practice Assessor Details: Name : Contact Email Address:	Designation :	

Placement 1: Orientation

	Placeme	nt Area 1	Placeme	nt Area 2
Name of Placement Area :				
Name of Staff Member :				
This should be undertaken by a member of staff in the Placement Area	Initial/Date (Student signature)	Initial/Date (Staff signature)	Initial/Date (Student signature)	Initial/Date (Staff signature)
The following criteria need to be met within the first	day of placem	ent		
A general orientation to the health and social care placement setting has been undertaken				
The local fire procedures have been explained				
Tel.:				
The student has been shown the:				
fire alarms				
fire exits				
fire extinguishers				
Resuscitation policy and procedures have been explained Tel.:				
Resuscitation equipment has been shown and				
explained				
The student knows how to summon help in the event of an emergency				
The student is aware of where to find local policies:				
health and safety				
incident reporting procedures				
infection prevention and control				
handling of messages and enquiriesother policies				
The student has been made aware of information				
governance requirements				
The shift times, meal times and reporting sick policies have been explained				
The student is aware of his/her professional role in practice				
Policy regarding safeguarding has been explained				
The student is aware of the policy and process of raising concerns				
Lone working policy has been explained (if applicable)				
Risk assessments/reasonable adjustments relating to disability/learning/pregnancy needs have been discussed (where disclosed)				
The following criteria need to be met prior to use			•	
The student has been shown and given a demonstration of the moving and handling equipment used in the placement area				
The student has been shown and given a demonstration of the medical devices used in the placement area				

Placement 1: Initial Interview

This can be completed by a practice supervisor (PS) or practice assessor (PA). If completed by the PS, they must discuss and agree with the PA. This meeting should take place within the first week of the placement.

Placement Area Name:		
Student to identify learning and development needs (with guidance from the practice supervisor or practice assessor)		
Taking available learning opportunities into c supervisor/practice assessor to negotiate and		
Outline of learning plan	How will this be achieved?	
Learning plan for placement agreed by practice a	assessor (where applicable) : YES / NO	
Student's Name:		
Signature:	Date:	
Practice Supervisor/Assessor's Name:		
Signature:	Date:	

Professional Values in Practice (Part 2)

Students are required to demonstrate high standards of professional conduct at all times during their placements. Students should work within ethical and legal frameworks, and be able to articulate the underpinning values of The Code (NMC, 2018). Professional Values reflect a number of proficiency statements and are captured under the four sections of The Code.

The practice assessor has responsibility for assessing Professional Values though the mid-point review can be completed by a practice supervisor in liaison with the practice assessor.

		Achieved Mid-Point Yes/No	Initial/Date	Achieved Final Yes/No	Initial/Date (Final)
Prio	ritise People				
1.	The student maintains confidentiality in accordance with the NMC code.				
2.	The student is non-judgemental, respectful and courteous at all times when interacting with patients/service users/carers and all colleagues.				
3.	The student maintains the person's privacy and dignity, seeks consent prior to care and advocates on their behalf.				
4.	The student is caring, compassionate and sensitive to the needs of others.				
5.	The student understands their professional responsibility in adopting and promoting a healthy lifestyle for the well-being of themselves and others.				
Pra	ctise Effectively				
6.	The student maintains consistent, safe and person- centred practice based on best available evidence.				
7.	The student manages appropriate and constructive relationships within the inter-disciplinary team with the intent of building professional relationships.				
8.	The student makes consistent effort to engage in and reflect on their learning, contributing to their own professional development and supporting the learning and development of others.				
9.	The student demonstrates the potential to lead and work autonomously, seeks support where appropriate and responds positively to feedback.				
Pres	serve Safety				
10.	The student demonstrates openness (candour), trustworthiness and integrity.				
11.	The student reports any concerns to a member of staff when appropriate, e.g. safeguarding.				
12.	The student demonstrates the appropriate listening skills, seeks clarification where appropriate and carries out instructions safely.				
13.	The student is able to recognise and work within the limitations of own knowledge, skills and professional boundaries and understand that they are responsible for their own actions.				

	Achieved Mid-Point	Initial/Date	Achieved Final	Initial/Date (Final)			
	Yes/No		Yes/No				
Promote Professionalism and Trust	-			-			
14. The student's personal presentation and dress code is in accordance with the local policy.							
15. The student maintains an appropriate professional attitude regarding punctuality and communicates appropriately if unable to attend placement.							
16. The student demonstrates that they use self-reflection and supervision to gain insight into their own values, taking into consideration the possible impact on the caring relationship and decision making process.							
Mid-Point Assessment							
Practice Supervisor's Name:	Signat	ure:	Da	ate:			
Reviewed and agreed by Practice Assessor							
Practice Assessor's Name:	Signatu	ure:	Da	ate:			
End Point: Student Reflection on meeting Professional Va	lues						
End Point: Student Reflection on meeting Professional Values Choose one example from your practice on this placement to demonstrate how you practice within the NMC Code of Conduct (ensure confidentiality is maintained). For each placement, please select a different section of The Code to reflect on.							
Student Name:							
Signature: D	Date:						
Final Assessment - [please add comments on Final Interview Page] Practice Assessor's Name:							
Signature: E	Date:			Nan This must			

If there are any issues/areas for concern, these must be recorded. 'Not Achieved' must trigger an action plan. This must involve the practice supervisor and the practice assessor (as appropriate) in liaison with the academic assessor.

Placement 1: Mid-Point Interview

This discussion must take place half way through the placement.

Student's self-assessment/reflection on progress Reflect on your overall progression referring to your personal learning needs, professional values and proficiencies. Identify your strengths and document areas for development.
Knowledge:
Skills:
Attitudes and Values:
Practice Assessor's comments Discuss with the student their self-assessment and comment on their progression using the Criteria for
Assessment in Practice Descriptors, detailing evidence used to come to your decision.
Knowledge:
Skills:
Attitudes and Values:

Placement 1: Mid-Point Review

Ongoing learning and development needs. To be agreed between practice assessor and student - sign and date all entries below.

Following the mid-point interview the studen needs for the remainder of the placement and these will be achieved.	t is to identify their learning and development I negotiate with their practice assessor how
Learning and development needs	How will these be achieved?
Student's Name:	
Signature:	Date:
Practice Assessor's Name:	
Signature:	Date:

Any outstanding learning and development needs are to be discussed and documented at the final interview.

Placement 1: Final Interview

This should take place towards the end of the placement.

Student's self-assessment/reflection on progress Reflect on your overall progression referring to your personal learning needs, professional values and proficiencies. Identify your strengths and document areas for development.
Knowledge:
Skills:
Attitudes and Values:
Practice Assessor's comments Discuss with the student their self-assessment and comment on their progression using the Criteria for Assessment in Practice Descriptors, detailing evidence used to come to your decision.
Knowledge:
Skills:
Attitudes and Values:

Please record any further comments on the next page.

Learning and Development Needs

To be agreed between the practice assessor and student

Practice assessor to identify specific areas to take forward to the next placement:

Was an action plan required to support the student?	YES / NO
If Yes, was the academic assessor informed?	YES / NO
If Yes, have the objectives been achieved?	YES / NO

Checklist for assessed documents	Tick	Practice Assessor Initial	Student Initial			
The professional value statements have been signed at both mic and final interview	I-point					
The relevant proficiencies/skills that the student has achieved in area (where applicable) have been signed	this					
The practice placement hours have been checked and signed						
All the interview records and development plans have been compand signed as appropriate	oleted					
The practice supervisors and practice assessor have printed and signed their name on the appropriate list at the beginning of the document						
The practice assessor has completed the Ongoing Achievement Record (OAR)						
Student's Name:						
Signature: Date:						
Practice Assessor's Name:						
Signature: Date:						
Additional Signature (if applicable, e.g. academic assessor):						
Signature: Dat	e:					

Patient/Service User/Child/Young Person/Carer Feedback Guidance

Thank you for agreeing to provide feedback on the care you have received from one of our student nurses. There are four different forms for you to choose from. The form you select is entirely up to you as the service user. Prior to providing feedback the student nurse's practice supervisor or practice assessor will gain your consent. If you are under the age of 16, parental consent will be needed. In consenting you are agreeing to provide honest feedback about the student's professionalism, this will inform the assessment process along with future practice, audit and evaluation purposes.

Should you not wish for your information to be used in this way, please tick the box on the relevant form and your data will only be used to inform the students' assessment.

Please note, to maintain all aspects of confidentiality and in line with General Data Protection Regulations (GDPR) you should ensure that you do not identify yourself or the organisation in which you are receiving care. Once you have provided your feedback, the practice supervisor/ assessor will review this and sign and date it. This information will then be stored and accessed in line with AEI and professional regulations.

Please Note: Patient/Service User/Child/Young Person/Carer should not sign this form.

I do not wish for my feedback to be used to inform future practice, audit or evaluation purposes, but I am happy for it to inform the student nurse's assessment

We would like to hear your views about the way the student nurse has supported your care. Your feedback will not change the way you are cared for and will help the student nurse's learning.

Tick if you are : The Patient/Service User Carer/Relative							
	Very Happy Happy I'm Not Sure Unhappy						
How happy were you with the way the student nurse	ê ê	© • •		9 9	70		
cared for you?	0	0	0	0	0		
listened to you?	0	0	0	0	0		
understood the way you felt?	0	0	0	0	0		
talked to you?	0	0	0	0	0		
showed you respect?	0	0	0	0	0		

What did the student nurse do well?

What could the student nurse have done differently?

Practice Supervisor/Practice Assessor's Name:				
Signature:	Date:			
Student's Name:				
Signature:	Date:			

This form has been co-produced by Pan London Service Users across 4 fields of practice, 2013.

□ I do not wish for my feedback to be used to inform future practice, audit or evaluation purposes, but I am happy for it to inform the student nurse's assessment

Please answer the following questions relating to the student nurse by circulating one answer to each question and adding any comment you wish to share in the space provided. Thank you.								
Q1. How would you rate the nursing care provided by the student nurse?								
Poor	Acceptable	Satisfactory	Good	Very Good	Excellent	Exceptional		
0	0	0	0	0	0	0		
Comments:								
Q2. How com	passionate wa	s the student n	urse's care?					
Poor	Acceptable	Satisfactory	Good	Very Good	Excellent	Exceptional		
0	0	0	0	0	0	0		
Comments:								
Q3. How resp	ectfully did the	e student nurse	treat you?					
Poor	Acceptable	Satisfactory	Good	Very Good	Excellent	Exceptional		
0	0	0	0	0	0	0		
Comments:				· · · · ·				
Q4. How well	Q4. How well did the student nurse listen to you?							
Poor	Acceptable	Satisfactory	Good	Very Good	Excellent	Exceptional		
0	0	Ο	0	Ο	0	0		
Comments:								

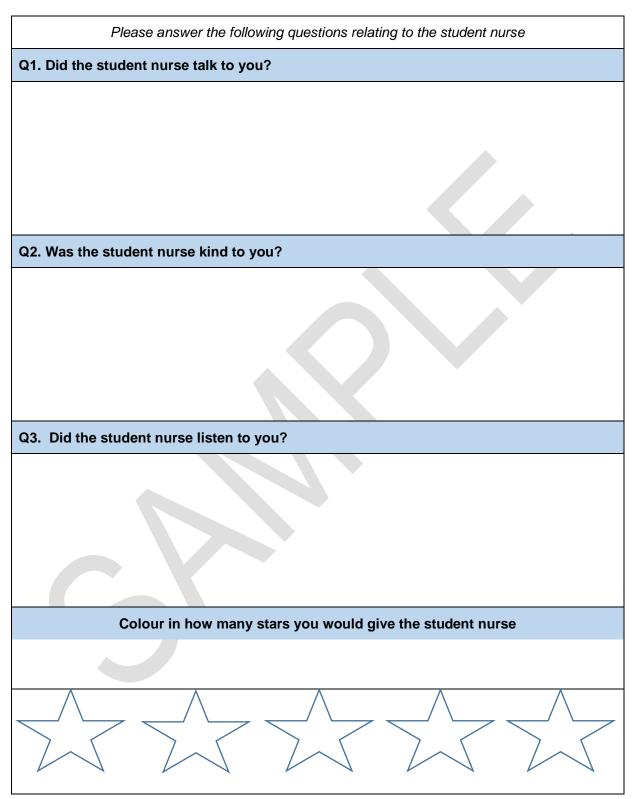
Γ

Q5. How clearly did the student nurse communicate with you?							
Poor	Acceptable	Satisfactory	Good	Very Good	Excellent	Exceptional	
0	0	0	0	0	0	0	
Comments:				1		1	
Practice Supervisor/Practice Assessor's Name:							
Signature: Date:							
Student's Name:							
Signature: Date:							

I do not wish for my feedback to be used to inform future practice, audit or evaluation purposes, but I am happy for it to inform the student nurse's assessment

How happy were you with the way the student nurse	Please place an 'X' on the line for each statement 0 = Very Unsatisfied		
met your needs?	0		
understood the way you felt?	0		
talked to you?	0		
informed you of your care?	0		
showed you respect?			
What did they do well?			
How can they improve?			
Practice Supervisor/Practice Assessor's Name:			
Signature:	Date:		
Student's Name:			
Signature:	Date:		

I do not wish for my feedback to be used to inform future practice, audit or evaluation purposes, but I am happy for it to inform the student nurse's assessment



Please use this space to dr	aw a picture of the student nurse	
Practice Supervisor/Practice Assessor's Name:		
Signature:	Date:	
Student's Name:		
Signature:	Date:	

Student Reflection: Reflect on your learning in outreach/s disciplinary team who are supervising your learning and su	
Student's Name:	
Signature:	Date:
-	Dute.
Practice Supervisor's Comments:	
Practice Supervisor's Name:	
Signature:	Date:
Student Reflection: Reflect on your learning in outreach/s disciplinary team who are supervising your learning and su	
Student's Name:	
Signature:	Date:
Practice Supervisor's Comments:	
Practice Supervisor's Name:	
Signature:	Date:
More pages can be downloaded as per	university auidelines

Student Reflection: Reflect on your learning in outreach/s disciplinary team who are supervising your learning and sur	short placements or with members of the multi- mmarise below.	
Student's Name:		
Signature:	Date:	
-		
Practice Supervisor's Comments:		
Practice Supervisor's Name:		
Signature:	Date:	
Student Reflection: Reflect on your learning in outreach/s disciplinary team who are supervising your learning and sur		
Student's Name:		
	Deter	
Signature:	Date:	
Practice Supervisor's Comments:		
Practice Supervisor's Name:		
Signature:	Date:	
More pages can be downloaded as per university guidelines.		

Student Reflection: Reflect on your learning in outreach/ disciplinary team who are supervising your learning and su	short placements or with members of the multi- mmarise below.	
Student's Name:		
Signature:	Date:	
Practice Supervisor's Comments:		
Practice Supervisor's Name:		
Signature:	Date:	
Student Reflection: Reflect on your learning in outreach/ disciplinary team who are supervising your learning and su		
Student's Name:		
Signature:	Date:	
Practice Supervisor's Comments:		
Practice Supervisor's Name:		
Signature:	Date:	
More pages can be downloaded as per	university auidelines	

Student Reflection: Reflect on your learning in outreach/short placements or with members of the multi- disciplinary team who are supervising your learning and summarise below.		
Student's Name:		
Signature:	Date:	
Practice Supervisor's Comments:		
Practice Supervisor's Name:		
Signature:	Date:	
Student Reflection: Reflect on your learning in outreach/s disciplinary team who are supervising your learning and sur		
Student's Name:		
Signature:	Date:	
Practice Supervisor's Comments:		
Practice Supervisor's Name:		
Signature:	Date:	
More pages can be downloaded as per	university quidelines.	

Record of Communication/Additional Feedback

These records can be completed by practice supervisors, practice assessors, academic assessors or any other members of the team involved in the supervision and/or assessment of the student.

Communication/Additional Feedback	
Name:	Designation:
Signature:	Date:
Communication/Additional Feedback	
Name:	Designation:
Signature:	Date:
Communication/Additional Feedback	
Name:	Designation:
Signature:	Date:

More pages can be downloaded as p	er university guidelines.
-----------------------------------	---------------------------

Record of Communication/Additional Feedback

These records can be completed by practice supervisors, practice assessors, academic assessors or any other members of the team involved in the supervision and/or assessment of the student.

Communication/Additional Feedback	
Name:	Designation:
Signature:	Date:
Communication/Additional Feedback	
Name:	Designation:
Signature:	Date:
Communication/Additional Feedback	
Name:	Designation:
Cirreture	
Signature:	Date:

More pages	can be downloaded	as per universitv	auidelines.
			3

Communication/Additional Feedback	
Name:	Designation:
Signature:	Date:
Communication/Additional Feedback	
Name:	Designation:
	Deter
Signature:	Date:
Communication/Additional Feedback	
Nomo	Designation
Name:	Designation:
Signature:	Date:

More pages can be downloaded as	per university guidelines.
---------------------------------	----------------------------

Communication/Additional Feedback	
Name:	Designation:
Signature:	Date:
Communication/Additional Feedback	
Name:	Designation:
Signature:	Date:
Communication/Additional Feedback	
Name:	Designation:
Signature:	Date:
oignataite.	Date.

More pages can be downloaded as per university guidelines.

Record of Peer Feedback

Feedback is an essential part of the learning process. Through engaging in peer review and receiving feedback from a number of peers, students are exposed to a greater diversity of perspective as well as enabling students to develop skills in peer review and feedback. (NMC, 2018)

These records can be completed by peers, i.e. other students who have worked alongside you or have had the opportunity to discuss your learning needs with you. If you have facilitated a teaching session on placement you can use the form below to obtain feedback.

Peer Feedback	
Name:	Programme/Year:
Signature:	Date:
Peer Feedback	
Name:	Programme/Year:
Signature:	Date:
More pages can be downloaded as p	per university auidelines.

Record of Peer Feedback

Feedback is an essential part of the learning process. Through engaging in peer review and receiving feedback from a number of peers, students are exposed to a greater diversity of perspective as well as enabling students to develop skills in peer review and feedback. (NMC, 2018)

These records can be completed by peers, i.e. other students who have worked alongside you or have had the opportunity to discuss your learning needs with you. If you have facilitated a teaching session on placement you can use the form below to obtain feedback.

Peer Feedback	
Name:	Programme/Year:
Signature:	Date:
Peer Feedback	
Name:	Programme/Year:
Signature:	Date:
More pages can be downloaded as p	per university guidelines.

Placement 2

Placement Provider: (e.g. Trust/Organisation)	
Name of Placement Area:	
Type of Experience: (e.g. Community/Ward Based)	
Placement Telephone Number:	
Placement Contact Email :	
Start Date :	End Date : No. of Hours :
Nominated Person to Support S	Student and Address Concerns
Name :	Designation :
Name : Contact Email Address:	Designation :
	Designation :
Contact Email Address: Practice Assessor Details:	
Contact Email Address:	Designation : Designation :
Contact Email Address: Practice Assessor Details:	
Contact Email Address: Practice Assessor Details: Name :	
Contact Email Address: Practice Assessor Details: Name :	Designation :
Contact Email Address: Practice Assessor Details: Name : Contact Email Address:	Designation :

Placement 2: Orientation

	Placement Area 1		Placement Area 2	
Name of Placement Area :				
Name of Staff Member :				
This should be undertaken by a member of staff in the Placement Area	Initial/Date (Student signature)	Initial/Date (Staff signature)	Initial/Date (Student signature)	Initial/Date (Staff signature)
The following criteria need to be met within the first	day of placem	ent		
A general orientation to the health and social care placement setting has been undertaken				
The local fire procedures have been explained				
Tel.:				
The student has been shown the:				
fire alarms				
fire exits				
fire extinguishers				
Resuscitation policy and procedures have been explained Tel.:				
Resuscitation equipment has been shown and explained				
The student knows how to summon help in the event of an emergency				
The student is aware of where to find local policies:				
health and safety				
incident reporting procedures				
infection prevention and control				
handling of messages and enquiries				
other policies				
The student has been made aware of information governance requirements				
The shift times, meal times and reporting sick policies have been explained				
The student is aware of his/her professional role in practice				
Policy regarding safeguarding has been explained				
The student is aware of the policy and process of raising concerns				
Lone working policy has been explained (if applicable)				
Risk assessments/reasonable adjustments relating to disability/learning/pregnancy needs have been discussed (where disclosed)				
The following criteria need to be met prior to use				
The student has been shown and given a				
demonstration of the moving and handling equipment used in the placement area				
The student has been shown and given a demonstration of the medical devices used in the placement area				

Placement 2: Initial Interview

This can be completed by a practice supervisor (PS) or practice assessor (PA). If completed by the PS, they must discuss and agree with the PA. This meeting should take place within the first week of the placement.

Placement Area Name:	
Student to identify learning and development need practice assessor)	${f s}$ (with guidance from the practice supervisor or
Taking available learning opportunities into consid practice assessor to negotiate and agree a learning	leration, the student and practice supervisor/ g plan
Outline of learning plan	How will this be achieved?
Learning plan for placement agreed by practice assess	sor <i>(where applicable)</i> : YES / NO
Student's Name:	
Signature:	Date:
Practice Supervisor/Assessor's Name:	
Signature:	Date:

Professional Values in Practice (Part 2)

Students are required to demonstrate high standards of professional conduct at all times during their placements. Students should work within ethical and legal frameworks, and be able to articulate the underpinning values of The Code (NMC, 2018). Professional Values reflect a number of proficiency statements and are captured under the four sections of The Code.

The Practice Assessor has responsibility for assessing Professional Values though the Mid-Point review can be completed by a Practice Supervisor in liaison with the Practice Assessor.

Yes = Achieved, No = Not Achieved (Refer to Criteria for Assessment in Practice)

				Initial/Date
	Mid-Point		Final	(Final)
aritisa Paonta	Yes/No		Yes/No	
The student maintains confidentiality in accordance with				
the NMC code.				
The student is non-judgemental, respectful and courteous at all times when interacting with patients/service users/carers and all colleagues.				
The student maintains the person's privacy and dignity, seeks consent prior to care and advocates on their behalf.				
The student is caring, compassionate and sensitive to the needs of others.				
The student understands their professional responsibility in adopting and promoting a healthy lifestyle for the well- being of themselves and others.				
ctise Effectively				
The student maintains consistent, safe and person- centred practice based on best available evidence.				
The student manages appropriate and constructive relationships within the inter-disciplinary team with the intent of building professional relationships.				
The student makes consistent effort to engage in and reflect on their learning, contributing to their own professional development and supporting the learning and development of others.				
The student demonstrates the potential to lead and work autonomously, seeks support where appropriate and responds positively to feedback.				
serve Safety				
The student demonstrates openness (candour), trustworthiness and integrity.				
The student reports any concerns to a member of staff when appropriate, e.g. safeguarding.				
The student demonstrates the appropriate listening skills, seeks clarification where appropriate and carries out instructions safely.				
The student is able to recognise and work within the limitations of own knowledge, skills and professional boundaries and understand that they are responsible for their own actions.				
	the NMC code. The student is non-judgemental, respectful and courteous at all times when interacting with patients/service users/carers and all colleagues. The student maintains the person's privacy and dignity, seeks consent prior to care and advocates on their behalf. The student is caring, compassionate and sensitive to the needs of others. The student understands their professional responsibility in adopting and promoting a healthy lifestyle for the wellbeing of themselves and others. Ctise Effectively The student maintains consistent, safe and personcentred practice based on best available evidence. The student manages appropriate and constructive relationships within the inter-disciplinary team with the intent of building professional relationships. The student makes consistent effort to engage in and reflect on their learning, contributing to their own professional development and supporting the learning and development of others. The student demonstrates the potential to lead and work autonomously, seeks support where appropriate and responds positively to feedback. serve Safety The student reports any concerns to a member of staff when appropriate, e.g. safeguarding. The student reports any concerns to a member of staff when appropriate, e.g. safeguarding. The student is able to recognise and work within the limitations of own knowledge, skills and professional boundaries and understand that they are responsible for	The student maintains confidentiality in accordance with the NMC code. The student is non-judgemental, respectful and courteous at all times when interacting with patients/service users/carers and all colleagues. The student maintains the person's privacy and dignity, seeks consent prior to care and advocates on their behalf. The student is caring, compassionate and sensitive to the needs of others. The student understands their professional responsibility in adopting and promoting a healthy lifestyle for the wellbeing of themselves and others. Ctise Effectively The student maintains consistent, safe and person-centred practice based on best available evidence. The student manages appropriate and constructive relationships within the inter-disciplinary team with the intent of building professional relationships. The student demonstrates the potential to lead and work autonomously, seeks support where appropriate and responds positively to feedback. Serve Safety The student reports any concerns to a member of staff when appropriate, e.g. safeguarding. The student demonstrates the appropriate listening skills, seeks clarification where appropriate and carries out instructions safely. The student terports any concerns to a member of staff when appropriate, e.g. safeguarding. The student demonstrates the appropriate listening skills, seeks clarification where appropriate and carries out instructions safely.	The student maintains confidentiality in accordance with the NMC code. The student is non-judgemental, respectful and courteous at all times when interacting with patients/service users/carers and all colleagues. The student maintains the person's privacy and dignity, seeks consent prior to care and advocates on their behalf. The student is caring, compassionate and sensitive to the needs of others. The student understands their professional responsibility in adopting and promoting a healthy lifestyle for the well- being of themselves and others. Clise Effectively The student maintains consistent, safe and person- centred practice based on best available evidence. The student maintains consistent, safe and person- centred practice based on best available evidence. The student manages appropriate and constructive relationships within the inter-disciplinary team with the intent of building professional relationships. The student makes consistent effort to engage in and reflect on their learning, contributing to their own professional development and supporting the learning and development of others. The student demonstrates the potential to lead and work autonomously, seeks support where appropriate and responds positively to feedback. serve Safety The student demonstrates openness (candour), trustworthiness and integrity. The student demonstrates the appropriate listening skills, seeks clarification where appropriate listening skills, seeks clarification where appropriate and carries out instructions safely. Th	The student maintains confidentiality in accordance with the NMC code. Image: Code Code Code Code Code Code Code Code

	Achieved Mid-Point Yes/No	Initial/Date	Achieved Final Yes/No	Initial/Date (Final)	
Promote Professionalism and Trust					
14. The student's personal presentation and dress code is in accordance with the local policy.					
15. The student maintains an appropriate professional attitude regarding punctuality and communicates appropriately if unable to attend placement.					
16. The student demonstrates that they use self-reflection and supervision to gain insight into their own values, taking into consideration the possible impact on the caring relationship and decision making process					
Mid-Point Assessment Practice Supervisor's Name: Signa	ture:		Dat	e:	
Reviewed and agreed by Practice Assessor Practice Assessor's Name: Signa	ture:		Dat	e:	
End Point: Student Reflection on meeting Professional Val	ues				
End Point: Student Reflection on meeting Professional Values Choose one example from your practice on this placement to demonstrate how you practice within the NMC Code of Conduct (ensure confidentiality is maintained). For each placement, please select a different section of The Code to reflect on.					
Student Name:					
Signature: Da	ate:				
Final Assessment - [please add comments on Final Interview Page] Practice Assessor's Name:					
Signature: Da	ate:				

If there are any issues/areas for concern, these must be recorded. 'Not Achieved' must trigger an action plan. This must involve the practice supervisor and the practice assessor (as appropriate) in liaison with the academic assessor.

Placement 2: Mid-Point Interview

This discussion must take place half way through the placement.

Student's self-assessment/reflection on progress Reflect on your overall progression referring to your personal learning needs, professional values and proficiencies. Identify your strengths and document areas for development.
Knowledge:
Skills:
Attitudes and Values:
Practice Assessor's comments Discuss with the student their self-assessment and comment on their progression using the Criteria for
Assessment in Practice Descriptors, detailing evidence used to come to your decision. Knowledge:
Nilowicage.
Skills:
Attitudes and Values:

Placement 2: Mid-Point Review

Ongoing learning and development needs. To be agreed between practice assessor and student - sign and date all entries below.

Learning and development needs	How will these be achieved?
dent's Name:	Date:
dent's Name: nature:	Date:
	Date:

Any outstanding learning and development needs are to be discussed and documented at the final interview.

Placement 2: Final Interview

This should take place towards the end of the placement.

Student's self-assessment/reflection on progress Reflect on your overall progression referring to your personal learning needs, professional values and proficiencies. Identify your strengths and document areas for development.
Knowledge:
Skills:
Attitudes and Values:
Practice Assessor's comments Discuss with the student their self-assessment and comment on their progression using the Criteria for Assessment in Practice Descriptors, detailing evidence used to come to your decision.
Knowledge:
Skills:
Attitudes and Values:

Please record any further comments on the next page.

Learning and Development Needs

To be agreed between the practice assessor and student

Practice assessor to identify specific areas to take forward to the next placement:

Was an action plan required to support the student?	YES / NO
If Yes, was the academic assessor informed?	YES / NO
If Yes, have the objectives been achieved?	YES / NO

Checklist for assessed documents	Tick	A Practice Assessor Initial	Student Initial
The professional value statements have been signed at both mic and final interview	d-point		
The relevant proficiencies/skills that the student has achieved in area (where applicable) have been signed	this		
The practice placement hours have been checked and signed			
All the interview records and development plans have been com and signed as appropriate	pleted		
The practice supervisors and practice assessor have printed and signed their name on the appropriate list at the beginning of the document	1		
The practice assessor has completed the Ongoing Achievement Record (OAR)			
Student's Name:			
Signature: Dat	e:		
Practice Assessor's Name:			
Signature: Dat	e:		
Additional Signature (if applicable, e.g. academic assessor):			
Signature: Dat	te:		

Patient/Service User/Child/Young Person/Carer Feedback Guidance

Thank you for agreeing to provide feedback on the care you have received from one of our student nurses. There are four different forms for you to choose from. The form you select is entirely up to you as the service user. Prior to providing feedback the student nurse's practice supervisor or practice assessor will gain your consent. If you are under the age of 16, parental consent will be needed. In consenting you are agreeing to provide honest feedback about the student's professionalism, this will inform the assessment process along with future practice, audit and evaluation purposes.

Should you not wish for your information to be used in this way, please tick the box on the relevant form and your data will only be used to inform the students' assessment.

Please note, to maintain all aspects of confidentiality and in line with General Data Protection Regulations (GDPR) you should ensure that you do not identify yourself or the organisation in which you are receiving care. Once you have provided your feedback, the practice supervisor/ assessor will review this and sign and date it. This information will then be stored and accessed in line with AEI and professional regulations.

Please Note: Patient/Service User/Child/Young Person/Carer should not sign this form.

Patient/Service User/Child/Young Person/Carer Feedback Form 1

I do not wish for my feedback to be used to inform future practice, audit or evaluation purposes, but I am happy for it to inform the student nurse's assessment

We would like to hear your views about the way the student nurse has supported your care. Your feedback will not change the way you are cared for and will help the student nurse's learning.

Tick if you are : The Patient/Service User Carer/Relative					
	Very Happy	Нарру	l'm Not Sure	Unhappy	Very Unhappy
How happy were you with the way the student nurse	ê ê	© • •		9 9	70
cared for you?	0	0	0	0	0
listened to you?	0	0	0	0	0
understood the way you felt?	0	0	0	0	0
talked to you?	0	0	0	0	0
showed you respect?	0	0	0	0	0

What did the student nurse do well?

What could the student nurse have done differently?

Practice Supervisor/Practice Assessor's Name:	
Signature:	Date:
Student's Name:	
Signature:	Date:

This form has been co-produced by Pan London Service Users across 4 fields of practice, 2013.

Patient/Service User/Child/Young Person/Carer Feedback Form 2

□ I do not wish for my feedback to be used to inform future practice, audit or evaluation purposes, but I am happy for it to inform the student nurse's assessment

Please answer the following questions relating to the student nurse by circulating one answer to each question and adding any comment you wish to share in the space provided. Thank you.						
Q1. How would you rate the nursing care provided by the student nurse?						
Poor	Acceptable	Satisfactory	Good	Very Good	Excellent	Exceptional
0	0	0	0	0	0	0
Comments:						
Q2. How com	passionate wa	s the student n	urse's care?			
Poor	Acceptable	Satisfactory	Good	Very Good	Excellent	Exceptional
0	0	0	0	0	0	0
Comments:						
Q3. How resp	ectfully did the	e student nurse	treat you?			
Poor	Acceptable	Satisfactory	Good	Very Good	Excellent	Exceptional
0	0	0	0	0	0	0
Comments:	Comments:					
Q4. How well	did the studen	t nurse listen to	o you?			
Poor	Acceptable	Satisfactory	Good	Very Good	Excellent	Exceptional
Ο	0	0	0	Ο	0	Ο
Comments:		L				

Γ

Q5. How clea	Q5. How clearly did the student nurse communicate with you?					
Poor	Acceptable	Satisfactory	Good	Very Good	Excellent	Exceptional
0	0	0	0	0	0	0
Comments:						
Practice Supe	ervisor/Practice	Assessor's Na	ame:			
Signature:			D	oate:		
Student's Nar	ne:					
Signature:			D	ate:		

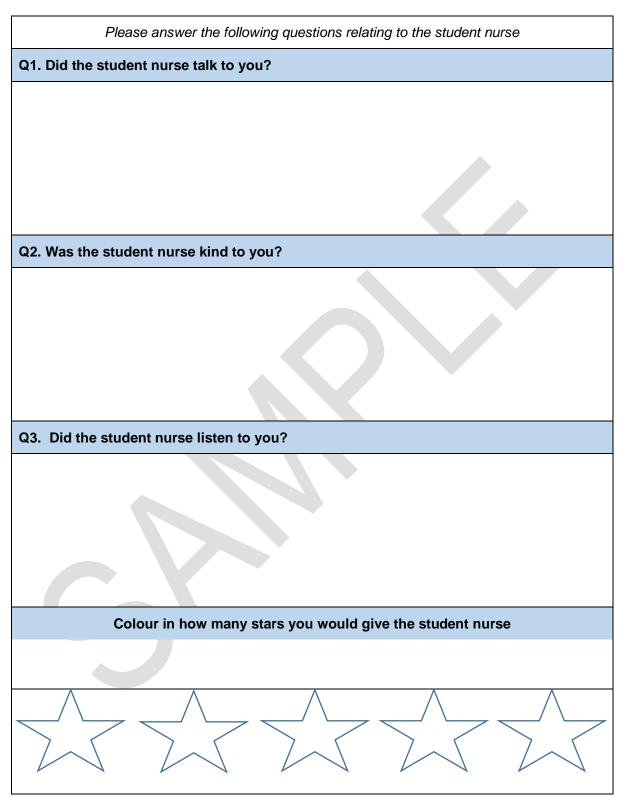
Patient/Service User/Child/Young Person/Carer Feedback Form 3

I do not wish for my feedback to be used to inform future practice, audit or evaluation purposes, but I am happy for it to inform the student nurse's assessment

How happy were you with the way the student nurse	Please place an 'X' on the line for each statement 0 = Very Unsatisfied10 = Very Satisfied
met your needs?	0
understood the way you felt?	010
talked to you?	0
informed you of your care?	0
showed you respect?	010
What did they do well?	?
How can they improve	?
Practice Supervisor/Pr	ractice Assessor's Name:
Signature:	Date:
Student's Name:	
Signature:	Date:

Patient/Service User/Child/Young Person/Carer Feedback Form 4

I do not wish for my feedback to be used to inform future practice, audit or evaluation purposes, but I am happy for it to inform the student nurse's assessment



Please use this space to draw a pict	ure of the student nurse
	ure of the student nurse
Practice Supervisor/Practice Assessor's Name:	
Signature:	Date:
Student's Name:	
Signature:	Date:

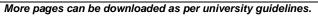
Student Reflection: Reflect on your learning in outreach/ multi-disciplinary team who are supervising your learning a	
Student's Name:	
Signature:	Date:
Practice Supervisor's Comments:	
Practice Supervisor's Name:	
Signature:	Date:
Student Reflection: Reflect on your learning in outreach/ multi-disciplinary team who are supervising your learning a	
Student's Name:	
Student's Name: Signature:	Date:
	Date:
Signature:	Date:
Signature:	Date:
Signature:	Date:

Student Reflection: Reflect on your learning in outreach/short placements or with members of the multi- disciplinary team who are supervising your learning and summarise below.			
Student's Name:			
Signature:	Date:		
Practice Supervisor's Comments:			
Practice Supervisor's Name:			
Signature:	Date:		
Student Reflection: Reflect on your learning in outreach/s disciplinary team who are supervising your learning and sur			
Student's Name:			
Signature:	Date:		
Practice Supervisor's Comments:			
Practice Supervisor's Name:			
Signature:	Date:		
More pages can be downloaded as pe	er university quidelines.		

Student Reflection: Reflect on your learning in outreach/short placements or with members of the multi- disciplinary team who are supervising your learning and summarise below.			
Student's Name:			
Signature:	Date:		
Practice Supervisor's Comments:			
Practice Supervisor's Name:			
Signature:	Date:		
Student Reflection: Reflect on your learning in outreach/ disciplinary team who are supervising your learning and su			
Student's Name:			
Signature:	Date:		
Practice Supervisor's Comments:			
Practice Supervisor's Name:			
Signature:	Date:		
More pages can be downloaded as per	university auidelines		

Student Reflection: Reflect on your learning in outreach/short placements or with members of the multi- disciplinary team who are supervising your learning and summarise below.			
Student's Name:			
Signature:	Date:		
Practice Supervisor's Comments:			
Practice Supervisor's Name:			
Signature:	Date:		
Student Reflection: Reflect on your learning in outreach/s disciplinary team who are supervising your learning and sur			
Student's Name:			
Signature:	Date:		
Practice Supervisor's Comments:			
Practice Supervisor's Name:			
Signature:	Date:		
More pages can be downloaded as per	university auidelines.		

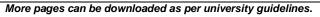
Communication/Additional Feedback	
Name:	Designation:
Signature:	Date:
Communication/Additional Feedback	
Name:	Designation:
Signature:	Date:
Communication/Additional Feedback	
Name:	Designation:
Signature:	Date:



Communication/Additional Feedback	
Name:	Designation:
Signature:	Date:
Communication/Additional Feedback	
Name:	Designation:
Signature:	Date:
Communication/Additional Feedback	
Name:	Designation:
Signature:	Date:

More pages can be downloaded as per university guidelines.

Communication/Additional Feedback	
Name:	Designation:
Signature:	Date:
Communication/Additional Feedback	
	~
Name:	Designation:
Signature:	Date:
Communication/Additional Feedback	
Name:	Designation:
Signature:	Date:



Communication/Additional Feedback	
Name:	Designation:
Signature:	Date:
Communication/Additional Feedback	
	*
Name:	Designation:
Signature:	Date:
Communication/Additional Feedback	
Name:	Designation:
Signature:	Date:

More pages can be downloaded as per university guidelines.

Record of Peer Feedback

Feedback is an essential part of the learning process. Through engaging in peer review and receiving feedback from a number of peers, students are exposed to a greater diversity of perspective as well as enabling students to develop skills in peer review and feedback. (NMC, 2018)

These records can be completed by peers, i.e. other students who have worked alongside you or have had the opportunity to discuss your learning needs with you. If you have facilitated a teaching session on placement you can use the form below to obtain feedback.

Peer Feedback	
Name:	Programme/Year:
Signature:	Date:
Peer Feedback	
Name:	Programme/Year:
Signature: More pages can be downloaded as per un	Date:

Record of Peer Feedback

Feedback is an essential part of the learning process. Through engaging in peer review and receiving feedback from a number of peers, students are exposed to a greater diversity of perspective as well as enabling students to develop skills in peer review and feedback. (NMC, 2018)

These records can be completed by peers, i.e. other students who have worked alongside you or have had the opportunity to discuss your learning needs with you. If you have facilitated a teaching session on placement you can use the form below to obtain feedback.

Peer Feedback	
Name:	Programme/Year:
Signature:	Date:
Peer Feedback	
Name:	Programme/Year:
Signature: More pages can be downloaded as per	Date:

Pla	ace	em	en	t 3
-----	-----	----	----	-----

Placement Provider:			
(e.g. Trust/Organisation)			
Name of Placement Area:			
Type of Experience: (e.g. Community/Ward Based)			
Placement Telephone Number:			
Placement Contact Email :			
Start Date :	End Date : No. of Hours :		
Nominated Person to Support Student and Address Concerns			
Name :	Designation :		
Name : Contact Email Address:	Designation :		
	Designation :		
	Designation :		
Contact Email Address:	Designation : Designation :		
Contact Email Address: Practice Assessor Details:			
Contact Email Address: Practice Assessor Details: Name :			
Contact Email Address: Practice Assessor Details: Name :	Designation :		
Contact Email Address: Practice Assessor Details: Name : Contact Email Address:	Designation :		

Placement 3: Orientation

	Placement Area 1		Placement Area 2	
Name of Placement Area :				
Name of Staff Member :				
This should be undertaken by a member of staff in the Placement Area	Initial/Date (Student signature)	Initial/Date (Staff signature)	Initial/Date (Student signature)	Initial/Date (Staff signature)
The following criteria need to be met within the first	day of placem	ent		
A general orientation to the health and social care placement setting has been undertaken				
The local fire procedures have been explained			r	
Tel.:				
The student has been shown the:				
fire alarms				
fire exits				
fire extinguishers				
Resuscitation policy and procedures have been explained Tel.:				
Resuscitation equipment has been shown and explained				
The student knows how to summon help in the event of an emergency				
The student is aware of where to find local policies:				
health and safety				
incident reporting procedures				
infection prevention and control				
handling of messages and enquiries				
other policies				
The student has been made aware of information governance requirements				
The shift times, meal times and reporting sick policies have been explained				
The student is aware of his/her professional role in practice				
Policy regarding safeguarding has been explained				
The student is aware of the policy and process of raising concerns				
Lone working policy has been explained (if applicable)				
Risk assessments/reasonable adjustments relating to disability/learning/pregnancy needs have been discussed (where disclosed)				
The following criteria need to be met prior to use				
The student has been shown and given a demonstration of the moving and handling equipment used in the placement area				
The student has been shown and given a demonstration of the medical devices used in the placement area				

Placement 3: Initial Interview

This can be completed by a practice supervisor (PS) or practice assessor (PA). If completed by the PS, they must discuss and agree with the PA. This meeting should take place within the first week of the placement.

Placement Area Name:						
Student to identify learning and development needs (with guidance from the practice supervisor or practice assessor)						
Taking available learning opportunities into consic practice assessor to negotiate and agree a learning						
Outline of learning plan	How will this be achieved?					
Learning plan for placement agreed by practice assess	sor <i>(where applicable)</i> : YES / NO					
Student's Name:						
Signature:	Date:					
Practice Supervisor/Assessor's Name:						
Signature:	Date:					

Professional Values in Practice (Part 2)

Students are required to demonstrate high standards of professional conduct at all times during their placements. Students should work within ethical and legal frameworks, and be able to articulate the underpinning values of The Code (NMC, 2018). Professional Values reflect a number of proficiency statements and are captured under the four sections of The Code.

The practice assessor has responsibility for assessing Professional Values though the mid-point review can be completed by a practice supervisor in liaison with the practice assessor.

Yes = Achieved, No = Not Achieved (Refer to Criteria for Assessment in Practice)

		Achieved Mid-Point Yes/No	Initial/Date	Achieved Final Yes/No	Initial/Date (Final)
Prio	ritise People				
1.	The student maintains confidentiality in accordance with the NMC code.				
2.	The student is non-judgemental, respectful and courteous at all times when interacting with patients/service users/carers and all colleagues.				
3.	The student maintains the person's privacy and dignity, seeks consent prior to care and advocates on their behalf.				
4.	The student is caring, compassionate and sensitive to the needs of others.				
5.	The student understands their professional responsibility in adopting and promoting a healthy lifestyle for the well-being of themselves and others.				
Pra	ctise Effectively				
6.	The student maintains consistent, safe and person-centred practice based on best available evidence.				
7.	The student manages appropriate and constructive relationships within the inter-disciplinary team with the intent of building professional relationships.				
8.	The student makes consistent effort to engage in and reflect on their learning, contributing to their own professional development and supporting the learning and development of others.				
9.	The student demonstrates the potential to lead and work autonomously, seeks support where appropriate and responds positively to feedback.				
Pres	serve Safety				
10.	The student demonstrates openness (candour), trustworthiness and integrity.				
11.	The student reports any concerns to a member of staff when appropriate, e.g. safeguarding.				
12.	The student demonstrates the appropriate listening skills, seeks clarification where appropriate and carries out instructions safely.				
13.	The student is able to recognise and work within the limitations of own knowledge, skills and professional boundaries and understand that they are responsible for their own actions.				

	Achieved Mid-Point Yes/No	Initial/Date	Achieved Final Yes/No	Initial/Date (Final)
Promote Professionalism and Trust				
14. The student's personal presentation and dress code is in accordance with the local policy.				
15. The student maintains an appropriate professional attitude regarding punctuality and communicates appropriately if unable to attend placement.				
 The student demonstrates that they use self-reflection and supervision to gain insight into their own values, taking into consideration the possible impact on the caring relationship and decision making process. 				
Mid-Point Assessment			-	
Practice Supervisor's Name: Signature:			Date	;
Deviewed and amond by Dreaties Association				
Reviewed and agreed by Practice AssessorPractice Assessor's Name:Signature:	Date:			
End Point: Student Reflection on meeting Professional Values	s			
Conduct (ensure confidentiality is maintained). For each placeme on.	ent, please sel	ect a different s	ection of The Co	de to reflect
Signature: Date Final Assessment - [please add comments on Final Interview Pa Practice Assessor's Name:				
Signature: Date	:			

If there are any issues/areas for concern, these must be recorded. 'Not Achieved' must trigger an action plan. This must involve the practice supervisor and the practice assessor (as appropriate) in liaison with the academic assessor.

Placement 3: Mid-Point Interview

This discussion must take place half way through the placement.

Student's self-assessment/reflection on progress Reflect on your overall progression referring to your personal learning needs, professional values and proficiencies. Identify your strengths and document areas for development.				
Knowledge:				
Skills:				
Attitudes and Values:				
Practice Assessor's comments Discuss with the student their self-assessment and comment on their progression using the Criteria for Assessment in Practice Descriptors, detailing evidence used to come to your decision.				
Knowledge:				
Skills:				
Attitudes and Values:				

Placement 3: Mid-Point Review

Ongoing learning and development needs. To be agreed between practice assessor and student - sign and date all entries below.

Learning and development needs	How will these be achieved?
dent's Name:	
	Date:
nature:	
nature:	
ature: tice Assessor's Name:	

Any outstanding learning and development needs are to be discussed and documented at the final interview.

Placement 3: Final Interview

This should take place towards the end of the placement.

Student's self-assessment/reflection on progress Reflect on your overall progression referring to your personal learning needs, professional values and proficiencies. Identify your strengths and document areas for development.
Knowledge:
Skills:
Attitudes and Values:
Practice Assessor's comments Discuss with the student their self-assessment and comment on their progression using the Criteria for Assessment in Practice Descriptors, detailing evidence used to come to your decision.
Knowledge:
Skills:
Attitudes and Values:

Please record any further comments on the next page.

Learning and Development Needs

To be agreed between the practice assessor and student

Practice assessor to identify specific areas to take forward to the next placement:

Was an action plan required to support the student?	YES / NO
If Yes, was the academic assessor informed?	YES / NO
If Yes, have the objectives been achieved?	YES / NO

Checklist for assessed documents	Tic	:k	Practice Assessor Initial	Student Initial		
The professional value statements have been signed at both mi and final interview	d-point					
The relevant proficiencies/skills that the student has achieved in area (where applicable) have been signed	this					
The practice placement hours have been checked and signed						
All the interview records and development plans have been com and signed as appropriate	pleted					
The practice supervisors and practice assessor have printed and signed their name on the appropriate list at the beginning of the document						
The practice assessor has completed the Ongoing Achievement Record (OAR)	t					
Student's Name:						
Signature: Da	te:					
Practice Assessor's Name:						
Signature: Date:						
Additional Signature (if applicable, e.g. academic assessor):						
Signature: Da	te:					

Patient/Service User/Child/Young Person/Carer Feedback Guidance

Thank you for agreeing to provide feedback on the care you have received from one of our student nurses. There are four different forms for you to choose from. The form you select is entirely up to you as the service user. Prior to providing feedback the student nurse's practice supervisor or practice assessor will gain your consent. If you are under the age of 16, parental consent will be needed. In consenting you are agreeing to provide honest feedback about the student's professionalism, this will inform the assessment process along with future practice, audit and evaluation purposes.

Should you not wish for your information to be used in this way, please tick the box on the relevant form and your data will only be used to inform the students' assessment.

Please note, to maintain all aspects of confidentiality and in line with General Data Protection Regulations (GDPR) you should ensure that you do not identify yourself or the organisation in which you are receiving care. Once you have provided your feedback, the practice supervisor/ assessor will review this and sign and date it. This information will then be stored and accessed in line with AEI and professional regulations.

Please Note: Patient/Service User/Child/Young Person/Carer should not sign this form.

Patient/Service User/Child/Young Person/Carer Feedback Form 1

I do not wish for my feedback to be used to inform future practice, audit or evaluation purposes, but I am happy for it to inform the student nurse's assessment

We would like to hear your views about the way the student nurse has supported your care. Your feedback will not change the way you are cared for and will help the student nurse's learning.

Tick if you are : The Patient/Service User Carer/Relative						
	Very Happy	Нарру	l'm Not Sure	Unhappy	Very Unhappy	
How happy were you with the way the student nurse	ô ô	© • •		9	7.0	
cared for you?	0	0	0	0	0	
listened to you?	0	0	0	0	0	
understood the way you felt?	0	0	0	0	0	
talked to you?	0	0	0	0	0	
showed you respect?	0	0	0	0	0	

What did the student nurse do well?

What could the student nurse have done differently?

Practice Supervisor/Practice Assessor's Name:				
Signature:	Date:			
Student's Name:				
Signature:	Date:			

This form has been co-produced by Pan London Service Users across 4 fields of practice, 2013.

Patient/Service User/Child/Young Person/Carer Feedback Form 2

□ I do not wish for my feedback to be used to inform future practice, audit or evaluation purposes, but I am happy for it to inform the student nurse's assessment

Please answer the following questions relating to the student nurse by circulating one answer to each question and adding any comment you wish to share in the space provided. Thank you.						
Q1. How would you rate the nursing care provided by the student nurse?						
Poor	Acceptable	Satisfactory	Good	Very Good	Excellent	Exceptional
0	0	0	0	0	0	0
Comments:						
Q2. How com	passionate wa	s the student n	urse's care?			
Poor	Acceptable	Satisfactory	Good	Very Good	Excellent	Exceptional
0	0	0	0	0	0	0
Comments:						
Q3. How resp	ectfully did the	e student nurse	treat you?			
Poor	Acceptable	Satisfactory	Good	Very Good	Excellent	Exceptional
0	0	0	0	0	0	0
Comments:						
Q4. How well	Q4. How well did the student nurse listen to you?					
Poor	Acceptable	Satisfactory	Good	Very Good	Excellent	Exceptional
0	Ó	0	0	Ó	0	O
Comments:	<u> </u>					

Г

٦

Q5. How clearly did the student nurse communicate with you?						
Poor	Acceptable	Satisfactory	Good	Very Good	Excellent	Exceptional
0	0	0	0	0	0	0
Comments:						
Practice Supe	ervisor/Practice	e Assessor's Na	ime:			
Signature: Date:						
Student's Name:						
Signature: Date:						

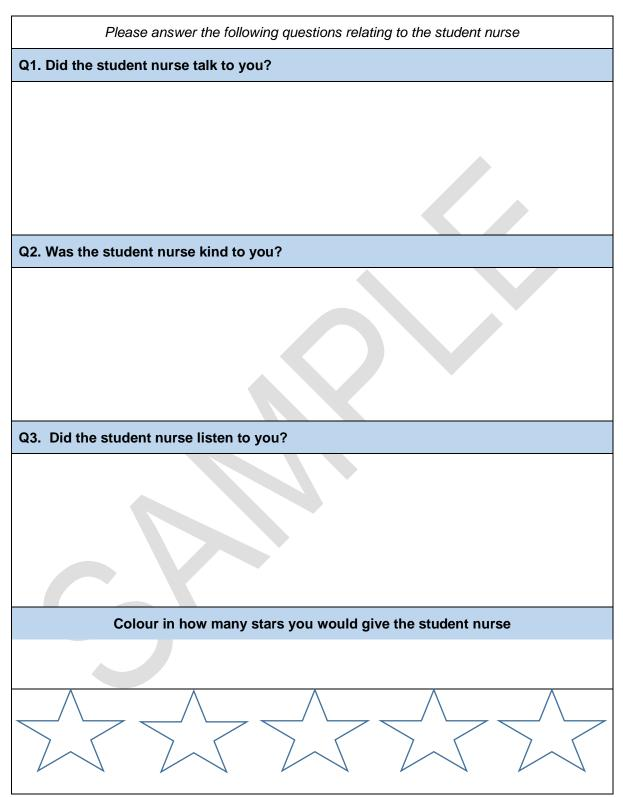
Patient/Service User/Child/Young Person/Carer Feedback Form 3

I do not wish for my feedback to be used to inform future practice, audit or evaluation purposes, but I am happy for it to inform the student nurse's assessment

How happy were you with the way the student nurse	Please place an 'X' on the line for each statement 0 = Very Unsatisfied10 = Very Satisfied			
met your needs?	0			
understood the way you felt?				
talked to you?	0			
informed you of your care?	0			
showed you respect?				
What did they do well?				
How can they improve	How can they improve?			
Practice Supervisor/Practice Assessor's Name:				
Signature:	Date:			
Student's Name:				
Signature:	Date:			

Patient/Service User/Child/Young Person/Carer Feedback Form 4

I do not wish for my feedback to be used to inform future practice, audit or evaluation purposes, but I am happy for it to inform the student nurse's assessment



Please use this space to draw a	picture of the student nurse
Practice Supervisor/Practice Assessor's Name:	
Signature	
Signature:	Date:
Student's Name:	
Signature:	Date:

. . .

....

Student Reflection: Reflect on your learning in outreach/short placements or with members of the multi-disciplinary team who are supervising your learning and summarise below.				
Student's Name:				
Signature:	Date:			
Practice Supervisor's Comments:				
Practice Supervisor's Name:				
Signature:	Date:			
Student Reflection: Reflect on your learning in ou multi-disciplinary team who are supervising your learning				
Student's Name:				
Signature:	Date:			
Practice Supervisor's Comments:				
Practice Supervisor's Name:				
Signature:	Date:			

More pages can be downloaded as per university guidelines.

Student Reflection: Reflect on your learning in outr multi-disciplinary team who are supervising your lear	
Student's Name:	
Signature:	Date:
Practice Supervisor's Comments:	
Practice Supervisor's Name:	
Signature:	Date:
Student Reflection: Reflect on your learning in outr multi-disciplinary team who are supervising your lear	
Student's Name:	
Signature:	Date:
Practice Supervisor's Comments:	
Practice Supervisor's Name:	
Signature: More pages can be downloaded	Date:

Student Reflection: Reflect on your learning in outreach/s disciplinary team who are supervising your learning and sur	
Student's Name:	
Signature:	Date:
Practice Supervisor's Comments:	
Prostico Supervisor's Name	
Practice Supervisor's Name:	
Signature:	Date:
Student Reflection: Reflect on your learning in outreach/s disciplinary team who are supervising your learning and sur	
Student's Name	
Student's Name:	
Signature:	Date:
Practice Supervisor's Comments:	
Practice Supervisor's Name:	
Signature:	Date:
More pages can be downloaded as pe	er university auidelines

Student Reflection: Reflect on your learning in outreach/s disciplinary team who are supervising your learning and sur	
Student's Name:	
Signature:	Date:
Practice Supervisor's Comments:	
Practice Supervisor's Name:	
Signature:	Date:
Student Reflection: Reflect on your learning in outreach/s disciplinary team who are supervising your learning and sur	
Student's Name:	
Signature:	Date:
Practice Supervisor's Comments:	
Practice Supervisor's Name:	
Signature:	Date:
More pages can be downloaded as per	university auidelines.

Communication/Additional Feedback	
Name:	Designation:
Signature:	Date:
Communication/Additional Feedback	
Name:	Designation:
Signature:	Date:
Communication/Additional Feedback	
Name:	Designation:
Signature:	Date:

Communication/Additional Feedback	
Name:	Designation:
Signature:	Date:
Communication/Additional Feedback	
Name:	Designation:
Signature:	Date:
Communication/Additional Feedback	
Name:	Designation:
Signature:	Date:

More pages can be downloaded as per university guidelines.

Communication/Additional Feedback	
Name:	Designation:
Signature:	Date:
Communication/Additional Feedback	
Name:	Designation:
Signature:	Date:
Communication/Additional Feedback	
Name:	Designation:
Signature:	Date:

More pages can be downloaded as	per university guidelines.
---------------------------------	----------------------------

Communication/Additional Feedback	
Name:	Designation:
Signature:	Date:
Communication/Additional Feedback	
Name:	Designation:
Signature:	Date:
Communication/Additional Feedback	
Name:	Designation:
Signature:	Date:

More pages can be downloaded as per university guidelines.

Record of Peer Feedback

Feedback is an essential part of the learning process. Through engaging in peer review and receiving feedback from a number of peers, students are exposed to a greater diversity of perspective as well as enabling students to develop skills in peer review and feedback. (NMC, 2018)

These records can be completed by peers, i.e. other students who have worked alongside you or have had the opportunity to discuss your learning needs with you. If you have facilitated a teaching session on placement you can use the form below to obtain feedback.

Name: Programme/Year: Signature: Date: Peer Feedback	Peer Feedback	
Signature: Date: Peer Feedback		
Peer Feedback Name: Programme/Year: Signature: Date:	Name:	Programme/Year:
Name: Programme/Year: Signature: Date:	Signature:	Date:
Signature: Date:	Peer Feedback	
Signature: Date:		
	Name:	Programme/Year:
More pages can be downloaded as per university guidelines.		

Record of Peer Feedback

Feedback is an essential part of the learning process. Through engaging in peer review and receiving feedback from a number of peers, students are exposed to a greater diversity of perspective as well as enabling students to develop skills in peer review and feedback. (NMC, 2018)

These records can be completed by peers, i.e. other students who have worked alongside you or have had the opportunity to discuss your learning needs with you. If you have facilitated a teaching session on placement you can use the form below to obtain feedback.

Peer Feedback	
Name:	Programme/Year:
Signature:	Date:
Peer Feedback	
Name:	Programme/Year:
Signature:	Date:

Assessment of Proficiencies

Incorporating Platforms 1 - 7

Annexe A: Communication and Relationship Management Skills Annexe B: Nursing Procedures

These proficiencies "apply to all registered nurses, but the level of expertise and knowledge required will vary depending on the chosen field(s) of practice". (NMC, Future Nurse, 2018, p22, 26).

Assessment of Proficiencies are undertaken across the Part. These can be assessed in a range of placements but need to be assessed as Achieved (YES) at least once by the end of the Part. If a proficiency is assessed as Achieved (YES) early in the Part it is expected that the student maintains that level of competence and can be re-assessed in subsequent placements at the practice assessor's discretion.

The Grade Descriptors are 'Yes' (this proficiency has been achieved) or 'No' (this proficiency has not been achieved). Refer to Criteria for Assessment in Practice for further details.

Some of the proficiencies may be met within simulated learning as per the individual university's policy.

Proficiencies marked with an * can be met in either Part 2 or Part 3; please refer to the Ongoing Achievement Record (OAR) to confirm achievement of these.

Part 2 Assessment of Performance

The individual completing the assessment should draw on a range of observed experiences in which the students demonstrates the required knowledge, skills, attitudes and values to achieve high quality person/family-centred care in an increasingly confident manner, ensuring all care is underpinned by effective communication skills.

Those marked with an * can be assessed in Part 2 or Part 3. Please record in OAR as well.

			YES = Achieved; NO = Not Achieved							
		Asses	ssment 1	Asse	Assessment 2 Assessment 3			Assessment 4		
		Yes/No	Sign/Date	Yes/No	Sign/Date	Yes/No	Sign/Date	Yes/No	Sign/Date	
			If any proficien	cy has not bee	n assessed or is no	ot applicable to	the Practice area, pl	ease leave blar	ık.	
Ра	rticipates in assessing needs and planning	person-c	entred care w	vith increas	sed confidenc	е.				
1.	Support people to make informed choices to promote their well-being and recovery, assessing their motivation and capacity for change using appropriate therapeutic interventions, e.g. cognitive behavioural therapy techniques.									
2.	Apply the principles underpinning partnerships in care demonstrating understanding of a person's capacity in shared assessment, planning, decision- making and goal settings.									
*3.	Recognise people at risk of self-harm and/or suicidal ideation and demonstrates the knowledge and skills required to support person-centred evidence-based practice using appropriate risk assessment tools as needed.									

					YES = Achieved	, NO = Not Ach	ieved		
		Asses	ssment 1	Assessment 2		Assessment 3		Assessment 4	
		Yes/No	Sign/Date	Yes/No	Sign/Date	Yes/No	Sign/Date	Yes/No	Sign/Date
			If any proficien	cy has not bee	en assessed or is no	ot applicable to	the Practice area, pl	ease leave blar	k.
Ра	rticipates in assessing needs and planning	person-c	entred care w	vith increas	sed confidenc	е.			
*4.	Demonstrates an understanding of the needs of people and families for care at the end of life and contributes to the decision-making relating to treatment and care preferences.								
Ра	rticipates in delivering and evaluating pers	on-centre	d care with in	creased co	onfidence				
5.	Provides people, their families and carers with accurate information about their treatment and care, using repetition and positive reinforcement when undergoing a range of interventions and accesses translator services as required.								
6.	Works in partnership with people, families and carers to monitor and evaluate the effectiveness of agreed evidence based care plans and readjust goals as appropriate, utilising appropriate negotiation strategies, drawing on the person's strengths and assets.								
7	Maintains accurate, clear and legible documentation of all aspects of care delivery, using digital technologies where required.								

		YES = Achieved; NO = Not Achieved								
		Asses	ssment 1	Asse	ssment 2	Asse	ssment 3	Asses	Assessment 4	
		Yes/No	Sign/Date	Yes/No	Sign/Date	Yes/No	Sign/Date	Yes/No	Sign/Date	
			If any proficien	cy has not bee	n assessed or is no	ot applicable to t	the Practice area, pl	ease leave blan	k.	
Par	ticipates in delivering and evaluating pers	on-centre	d care with in	creased co	onfidence					
8.	Makes informed judgements and initiates appropriate evidence based interventions in managing a range of commonly encountered presentations.									
Par	ticipates in the procedures for the plannin	g, provisio	on and mana	gement of	person-centre	d care with	increased co	nfidence		
9.	Assesses skin and hygiene status and demonstrates knowledge of appropriate products to prevent and manage skin breakdown.									
*10	. Utilises aseptic techniques when understanding wound care and in managing wound and drainage processes (including management of sutures and vacuum removal where appropriate).									
11.	Effectively uses evidence based nutritional assessment tools to determine the need for intervention.									
12.	Demonstrates understanding of artificial nutrition and hydration and is able to insert, manage and remove oral/nasal gastric tubes where appropriate.									

Participates in the procedures for the planning, provision and management of person-centred care with increased confidence							
 Assess level of urinary and bowel continence to determine the need for support, intervention and the person's potential for self-management. 							

	YES = Achieved; NO = Not Achieved							
	Asse	ssment 1	Assessment 2		Assessment 3		Assessment 4	
	Yes/No	Sign/Date	Yes/No	Sign/Date	Yes/No	Sign/Date	Yes/No	Sign/Date
		If any proficien	icy has not bee	en assessed or is no	ot applicable to	the Practice area, pl	ease leave blar	nk.
*14. Insert, manage and remove urinary catheters for all genders and assist with clean, intermittent self-catheterisation where appropriate. Manages bladder drainage where appropriate.								
*15. Undertakes, responds to and interpret neurological observations and assessments and can recognise and manage seizures (where appropriate).								
16. Uses contemporary risk assessment tools to determine need for support and intervention with mobilising and the person's potential for self-management.								
17. Effectively manage the risk of falls using best practice approaches.								
 Uses appropriate safety techniques and devices when meeting a person's needs and support with mobility providing evidence based rationale to support decision making. 								
Participates in the procedures for the plann	ing, provisio	on and mana	gement of	person-centre	ed care with	n increased co	nfidence	
*19. Undertakes a comprehensive respiratory assessment including chest auscultation, e.g. peak flow and pulse oximetry (where appropriate) and manages the administration of oxygen using a range of routes.								

		YES = Achieved; NO = Not Achieved						
	Asse	ssment 1	Assessment 2		Assessment 3		Assessment 4	
	Yes/No	Sign/Date	Yes/No	Sign/Date	Yes/No	Sign/Date	Yes/No	Sign/Date
		If any proficier	ncy has not bee	n assessed or is no	ot applicable to	the Practice area, pl	lease leave blar	ik.
*20. Uses best practice approaches to undertake nasal and oral suctioning techniques.								
21. Effectively uses standard precaution protocols and isolation procedures when required and provides appropriate rationale.								
22. Provide information and explanation to people, families and carers and responds appropriately to questions about their treatment and care.								
23. Undertakes assessment using appropriate diagnostic equipment in particular blood glucose monitors and can interpret findings.								
Participates in the procedures for the planni	ng, provisi	on and mana	gement of	person-centre	ed care witl	n increased co	nfidence	
*24. Undertakes an effective cardiac assessment and demonstrates the ability to undertake an ECG and interpret findings.								
Participates in improving safety and quality	of person-o	centred care	with increa	sed confiden	ce			
*25. Demonstrates knowledge and skills related to safe and effective venepuncture and can interpret normal and abnormal blood profiles.								
*26. Demonstrates knowledge and skills related to safe and effective cannulation in line with local policy.								

		YES = Achieved; NO = Not Achieved						
	Asse	Assessment 1		Assessment 2		Assessment 3		ssment 4
	Yes/No	Sign/Date	Yes/No	Sign/Date	Yes/No	Sign/Date	Yes/No	Sign/Date
		If any proficier	ncy has not bee	n assessed or is no	ot applicable to	the Practice area, pl	lease leave blar	ik.
*27. Manage and monitor blood component transfusions in line with local policy and evidence based practice.								
*28. Can identify signs and symptoms of deterioration and sepsis and initiate appropriate interventions as required.								
29. Applies an understanding of the differences between risk management, positive risk taking and risk aversion to avoid compromising quality of care and health outcomes.								
Participates in improving safety and quality	of person-o	entred care	with increa	sed confiden	ce		1	
 Demonstrates awareness of strategies that develop resilience in themselves and others and applies these in practice, e.g. solution focused therapies or talking therapies. 								
Participates in the coordination of person-co	entred care	with increase	ed confide	nce				
31. Participates in the planning to ensure safe discharge and transition across services, caseloads and settings demonstrating the application of best practice.								
32. Negotiates and advocates on behalf of people in their care and makes reasonable adjustments to the assessment, planning and delivery of their care.								

		YES = Achieved; NO = Not Achieved						
	Assessment 1		Assessment 2		Assessment 3		Assessment 4	
	Yes/No	Sign/Date	Yes/No	Sign/Date	Yes/No	Sign/Date	Yes/No	Sign/Date
		If any proficien	ncy has not bee	en assessed or is no	t applicable to	the Practice area, ple	ase leave blar	k.
33. Demonstrates effective persons and team management approaches in dealing with concerns and anxieties using appropriate de-escalation strategies when dealing with conflict.								

The following proficiencies can be achieve student is achieving these proficiencies in						Part 3 docume	nt and the	OAR. If the
				YES = Achieved; N	IO = Not Achie	eved		
	Asse	ssment 1	Asse	ssment 2	Asse	essment 3	Assessment 4	
	Yes/No	Sign/Date	Yes/No	Sign/Date	Yes/No	Sign/Date	Yes/No	Sign/Date
		If any proficiency	y has not been	assessed or is not a	applicable to th	ne Practice area, plea	nse leave blank.	
Part 3, No.4								
Recognises signs of deterioration (mental distress/emotional vulnerability/ physical symptoms) and takes prompt and appropriate action to prevent or reduce risk of harm to the person and others, for example, positive behavioural therapy or distraction and diversion strategies.								
Part 3, No.13								
Manages the care of people receiving fluid and nutrition via infusion pumps and devices including the administration of medicines as required in line with local policy.								

Part 2 Episode of Care - 1

This assessment must be completed by the end of Part 2.

The practice assessor and student will identify an appropriate episode of direct care involving meeting the needs of a group of people receiving care or in caring for an individual with complex health care needs. Within this episode students should demonstrate skills to undertake a comprehensive assessment and understanding of commonly encountered presentations. Professionalism underpins all aspects of the students' performance.

The aim of this assessment is to demonstrate the student's progression in the following five platforms within the *Future Nurse: Standards of Proficiency (including skills from Annexe A and B)* (NMC 2018) in the context of their intended field(s) of practice:

- Promoting health and preventing ill health
- Assessing needs and planning care
- Providing and evaluating care
- Leading and managing nursing care and working in teams
- Improving safety and quality of care.

Effective communication and relationship management skills underpin all aspects of care. (Annexe A).

Students are required to use appropriate therapeutic approaches and techniques considering the person's motivation, capacity and need for reasonable adjustment, applying understanding of mental capacity and health legislation as appropriate.

Learning Outcomes

The student is able to:

- 1. Provide safe, person-centred care, evidence based care in an increasingly confident manner, within an appropriate timeframe in partnership with the person receiving care/family and the multidisciplinary team.
- 2. Identify and use appropriate opportunities and effective communication skills to explore the importance of healthy lifestyle choices in relation to the mental and physical health and wellbeing of the persons receiving care, e.g. motivational interview techniques.
- 3. Demonstrate that they can undertake a 'whole person assessment' and effectively contribute to the decision making process and provision of safe, person-centred, evidence based care.
- 4. Demonstrate that they can co-ordinate the nursing care of a small group of people/person with complex care needs, demonstrating understanding of risk assessment and management and can access appropriate support and resources as required using distraction and diversion strategies.
- 5. Demonstrate their potential to work more independently, making the most of opportunities to extend knowledge, skills and practice.

Student Reflection on an Episode of Care

Within your reflection, describe the episode of care and how you assessed, planned delivered and evaluated person-centred care.
What did you do well?
What would you have done differently?
Describe how you have begun to work more independently in the provision of care and
the decision making process.
What learning from this episode of care could be transferred to other areas of practice?

Practice Assessor Feedback

Based on the student's reflection, your observation and discussion of the episode of care, please assess and comment on the following:

	YES = A	chieved; NO = Not Achieved (Refer to Criteria for Assessment in Practice)
Proficiencies	Yes/No	Comments
Promoting health and preventing ill health Applies knowledge of healthy lifestyle choices in relation to the person/persons physical health, mental health and wellbeing, e.g. smoking cessation.		
Assessing needs and planning care Accurately undertakes a comprehensive assessment and identifies need and plans care for a range of health needs.		
Providing and evaluating care Demonstrates safe, compassionate, person-centred, evidence based care that respects and maintains the person/persons dignity and human rights when managing a range of commonly encountered presentations, e.g. anxiety, pain, restlessness, confusion.		
Leading nursing care and working in teams Uses effective communication skills to manage the care of a small group of people/individuals with complex care needs, demonstrating the ability to prioritise care, recognising when and whom to refer/delegate to as appropriate.		
Improving safety and quality of care Accurately undertakes risks assessments and demonstrates an understanding of local and national frameworks for managing and reporting risks. If any of the Standards are 'Not Ac	hieved' this	will require a re-assessment and the
academic as	sessor mu	st be informed.
Student's Name:	Sig	nature: Date:
Practice Assessor's Name:	Sig	nature: Date:

Part 2 Episode of Care - 2

This assessment must be completed by the end of Part 2 by the student's practice assessor during a specific episode of care.

The practice assessor and student will identify an appropriate episode of direct care involving caring for people with increasing complex health and social care needs (may be a single or a group of individuals depending on the care environment). Professionalism underpins all aspects of the student's performance.

The aim of this assessment is to demonstrate the student's progression in the following six platforms within the *Future Nurse: Standards of Proficiency (including skills from Annexe A and B)* (NMC 2018) in the context of their field of nursing:

- Promoting health
- Assessing needs and planning care
- Providing and evaluating care
- Leading nursing care and working in teams
- Improving safety and quality of care
- Co-ordinating care.

Effective communication and relationship management skills underpin all aspects of care. (Annexe A).

Students are required to use appropriate approaches and techniques considering the person's motivation, capacity and need for reasonable adjustment, applying understanding of mental capacity and health legislation as appropriate.

Learning Outcomes

The student is able to:

- 1. Demonstrate and applies knowledge of a range of mental health and physical health conditions in the assessment, planning, implementation and evaluation of person-centred, evidence based care.
- 2. Demonstrates understanding of the contribution of social influences, health literacy, behaviours and lifestyle choices to the mental health and physical health outcomes in people, families and communities.
- 3. Demonstrate relevant knowledge in the prioritisation of care and is able to identify changes in a person's condition and responds appropriately.
- 4. Interact and engage confidently with families/carers and members of the multidisciplinary team in co-ordinating care for a small group of people (or in caring for an individual with complex care needs).
- 5. Accurately undertakes risk assessments demonstrating understanding of risk management and health improvement strategies.

Student Reflection on an Episode of Care

Within your reflection, describe the episode of care and how you assessed, planned delivered and evaluated person-centred care.
What did you do well?
What would you have done differently?
Describe how you have begun to work more independently in the provision of care and
the decision making process.
What learning from this episode of care could be transferred to other areas of practice?

Practice Assessor Feedback

Based on the student's reflection, your observation and discussion of the episode of care, please assess and comment on the following:

	YES = Achiev	ed; NO = Not Achieved (Refer to Criteria for Assessment in Practice)					
Proficiencies	Yes/No	Comments					
Promoting health and preventing ill health Discusses the possible influences on the person's/group of people's mental health and physical health and can highlight a range of factors impacting on them and the wider community.							
Assessing needs and planning care Utilises relevant knowledge and skills to undertake a comprehensive assessment, continually monitoring a person's condition, interpret signs of deterioration or distress and escalate appropriately.							
Providing and evaluating care Applied relevant knowledge and skills in the provision of more complex person-centred, evidence based care demonstrating effective communication skills and the ability to document effectively.							
Improving safety and quality of care Undertakes relevant risk assessments, discusses risk management and can propose improvements to enhance the quality of care.							
Co-ordinating and leading nursing care Supports the person/persons receiving care and their families in maintaining independence and minimising disruption to their lifestyle, demonstrating understanding of the need for multi-agency working.							
	If any of the Standards are 'Not Achieved' this will require a re-assessment and the academic assessor must be informed.						
Student's Name:		Signature: Date:					
Practice Assessor's Name:	\$	Signature: Date:					

Part 2 Medicines Management

This assessment must be completed by the end of Part 2 where the student safely administers medicines to a group of patients/service users or a caseload of patients/service users in community settings.

During Part 2 the student should be developing their knowledge, skills and competencies in relation to the safe administration of medicines. This assessment should normally be undertaken with a small group of patients/service users or caseload.

The student must be allowed a number of practice opportunities to administer medicines under supervision prior to this assessment.

The student must work within the legal and ethical frameworks that underpin safe and effective medicines management and work within national and local policies.

Regulatory requirements: *Future Nurse: Standards of Proficiency for Registered Nurses* (NMC 2018), *The Code* (NMC 2018), *A Competency Framework for all Prescribers* (The Royal Pharmaceutical Society 2016).

The aim of this assessment is to demonstrate the student's knowledge and competence in administering medications safely.

Learning Outcomes

The student is able to:

- 1. Apply knowledge of pharmacology, how medicines act and interact in the systems of the body, and their therapeutic action.
- 2. Carry out an initial and continued assessment of people receiving are and their ability to self-administer their own medicines.
- 3. Prepare medications where necessary, safely and effectively administer these via common routes, maintains accurate records and is aware of the laws, policies, regulations and guidance which underpin medicine management.
- 4. Safely and accurately perform medicines calculations for a range of medications.
- 5. Co-ordinate the process and procedures involved in managing the safe discharge, move or transfer between care settings of the person.
- 6. Maintain safety and safeguard the patient from harm, including non-adherence, demonstrating understanding of the Mental Capacity Act (DH 2005) and the Mental Health Act (DH 1983, amended 2007) where appropriate.

Part 2 Medicines Management

	YES = Achieved; NO = Not Achieved	
Cor	npetency	Yes/No
1.	Is aware of the patient/service user's plan of care and the reason for medication demonstrating knowledge of pharmacology for commonly prescribed medicines within the practice area.	
2.	Communicates appropriately with the patient/service user. Provides clear and accurate information and checks understanding.	
3.	Understands safe storage of medications in the care environment.	
4.	Maintains effective hygiene/infection control throughout.	
5.	 Checks prescriptions thoroughly: Right patient/service user Right medication Right time/date/valid period Right dose/last dose Right route/method Special instructions 	
6.	 Checks for allergies demonstrating an understanding of the risks and managing these as appropriate: Asks patient/service user Checks prescription chart or identification band 	
7.	Prepares medications safely. Checks expiry date. Notes any special instructions/contraindications.	
8.	 Calculates doses accurately and safely: Demonstrates to assessor the component parts of the calculation Minimum of three calculations undertaken 	
9.	Checks and confirms the patient/service user's identity and establishes consent. (ID band or other confirmation if in own home).	
10.	Administers or supervises self-administration safely under direct supervision. Verifies that oral medication has been swallowed.	
11.	Describes/demonstrates the procedure in the event of reduced capacity and non-adherence.	
12.	Safely utilises and disposes of equipment.	
13.	Maintains accurate records:	
	Records, signs and dates where safely administered.	
14.	Monitors effects and is aware of common side effects and how these are managed.	
15.	Uses appropriate sources of information, e.g. British National Formulary.	
16.	Offers patient/service user further support/advice/education, including discharge/ safe transfer where appropriate.	

Practice	Assessor's	Feedback
----------	------------	----------

Student Reflection on Learning and Development					
Student's Name:	Signature:	Date :			
Practice Assessor's Name:	Signature:	Date :			

Action Plan

An action plan is required when a student's performance causes concern.

Practice assessor must liaise with the academic assessor.

The **SMART** principles should be used to construct the action plan.

Placement Name :		Date Action Plan Initiated :	
Nature of Concern Refer to Professional Value(s). Proficiency and/or Episode of Care (Specific)	What Does the Student Need to Demonstrate? Objectives and measures of success (Measurable, Achievable and Realistic)	and Who Is Responsible	Date for Review (Timed)
Student's Name :	Signa	ture : Da	ate :
Practice Assessor's Nan	ne : Signa	ture : Da	ate :
Academic Assessor's N	ame: Signa	ture : Da	ate :
Review/Feedback			
Have the objectives been Comments:	n achieved?	YES/NO	
Practice Assessor Name	e: Signat	ure: Da	ate:

Action Plan

An action plan is required when a student's performance causes concern.

Practice assessor must liaise with the academic assessor.

The **SMART** principles should be used to construct the action plan.

Placement Name :		Date Action Plan Initiated :	
Nature of Concern Refer to Professional Value(s). Proficiency and/or Episode of Care (Specific)	What Does the Student Need to Demonstrate? Objectives and measures of success (Measurable, Achievable and Realistic)	and Who Is Responsible	Date for Review (Timed)
Student's Name :	Signa	ture : Da	ate :
Practice Assessor's Nan	ne : Signa	ture : Da	ate :
Academic Assessor's N	ame: Signa	ture : Da	ate :
Review/Feedback			
Have the objectives been Comments:	n achieved?	YES/NO	
Practice Assessor Name	e: Signat	ure: Da	ate:

PRACTICE HOURS

Please start a new page per placement

To be completed as per your local University Requirements Please ensure all details are printed CLEARLY and sickness days identified. All hours completed, alterations and totals should be initialled by a member of staff

		alte	rations a	and totals sh	nould b	e initial	ed by a r	nember of staff			
	Date	Placement	Total Hrs	Staff Initials	Shift Type		Date	Placement	Total Hrs	Staff Initials	Shift Type
	Example of hours confirmation					Sun	1/7/19	Pixie Ward	7.5	FF	Е
Mon						Mon					
Tue						Tue					
Wed						Wed					
Thu						Thu					
Fri						Fri					
Sat						Sat					
Sun						Sun					
		Weekly Total =						Weekly Total =			
Mon						Mon					
Tue						Tue					
Wed						Wed					
Thu						Thu					
Fri						Fri					
Sat						Sat					
Sun						Sun					
		Weekly Total =						Weekly Total =			
Mon						Mon					
Tue						Tue					
Wed						Wed					Τ
Thu						Thu					
Fri						Fri					
Sat						Sat					
Sun						Sun					
		Weekly Total =						Weekly Total =			
Tota	I hours	of completed pra	ctice or	this page		Figure	es	Words			
Tota	I hours	of sickness/abse	nce on	this page		Figure	s	Words			
Staff	f Membe	r: I have checked	the hou	rs of experie	ence re	corded	by the st	udent:			
				•			•				
Placement Area:											
Decl		by Student: I cont						re a true and accura			
				_(Student)		Name	(print): _				
L		It is expected th	hat the s	student will	worka	a range	of shift	s to meet NMC req	uireme	nts.	
						_		t S = Sickness			
		3			Grint	14 — IN			··· – AUS	,orn	

This Practice Assessment Document has been developed by the Pan London Practice Learning Group in collaboration with practice partners, mentors, academic staff, students and service users across the London Region. This work has been led by Jane Fish as Project Manager.

Membership of the Pan London Practice Learning Group (PLPLG)

- Kathy Wilson, Associate Professor, Head of Practice Based Learning, Middlesex
 University (Chair)
- Nicki Fowler, Programme Leader/Professional Lead, Learning Disabilities, University of Greenwich (Vice Chair)
- Lynn Quinlivan, Practice Programme Co-Ordinator for Pre-Registration Nursing, University of Hertfordshire
- Sue Woodward, Senior Lecturer, King's College London
- Julie Bliss, Head of Practice Learning, King's College London
- Karen Chandler, Associate Professor, Director of Practice Learning, Kingston University and St George's, University of London
- Alex Levine, Faculty Director Practice Learning, Canterbury Christ Church University
- Julie MacLaren, Deputy Divisional Lead Practice Education, City, University of London
- Michelle Ellis, Senior Lecturer, Child Health, City, University of London
- Yvonne Halpin, Associate Professor (Practice Learning), London South Bank University
- Nigel Davies, Head of Pre-Registration Nursing, University of East London
- Barbara Hoyle, Head of Practice Education University of West London
- Jo Rixon, Principal Lecturer for Practice Learning, Buckinghamshire New University
- Rachel Bacon, Associate Teacher Practice Learning, The University of Nottingham (MEPLG representative)
- David Marston, Senior Strategic Programmes, Planning and Performance Manager, Quality Patient Safety and Commissioning Team (London), Health Education England
- Jane Fish, PLPAD Project Manager
- Ian Grant-Rowan, (PLPAD Document Design) Systems Support/Projects, Middlesex
 University
- Clara Longley, Gregory Brinsdon, Project Administrator, Middlesex University

The development of this document was funded by Health Education England (London)



© PLPLG 2018 All rights reserved. No part of this work may be photocopied, recorded or otherwise reproduced without the prior permission of the Pan London Practice Learning Group.